LETTER-JOIN HOME LEARNING

Early Years: Pack 1

Handwriting activities for children and parents to use at home

CHILDREN AND PARENTS

Log in at www.letterjoin.co.uk using the

Pupil log-in details

Username:	Swipecode:			
	0	0	0	
Password:	0	0	0	
	0	0	0	

Dice game

- Use the template to make a dice.
- Draw a pattern on each face.
- Type 'dice' into the Search bar to see how to play.



· Practise drawing patterns by playing the Dice Game.

Ribbon stick

- Type 'ribbon' into the Search bar.
- Follow the instructions on how to make a ribbon stick.



 Have fun waving it around to make the patterns you have practised.

Sensory tray







- Type 'sensory' into the Search bar.
- Make your own sensory tray from the ideas on the list.
- Practise drawing your patterns in your tray.



Gross Motor Skills Warm-up Exercises

Get your body ready for handwriting by practising these fun animal actions:

- Select Resources > Warm up > Gross Motor Skills.
- Click on one picture at a time, follow the instructions and get moving!

Pre-writing patterns

- · Log in to Letter-join and select 'Patterns' and choose a pattern to draw.
- · Click 'Watch' to see how to draw the pattern.
- Try air-writing the pattern as you watch.
- · On tablets or iPads, click 'Try' to trace the pattern.
- Practise tracing and colouring the patterns on the worksheets.
- Play Magic Patterns in the 'Fun' section.

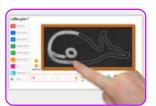
Letter-join Phonics

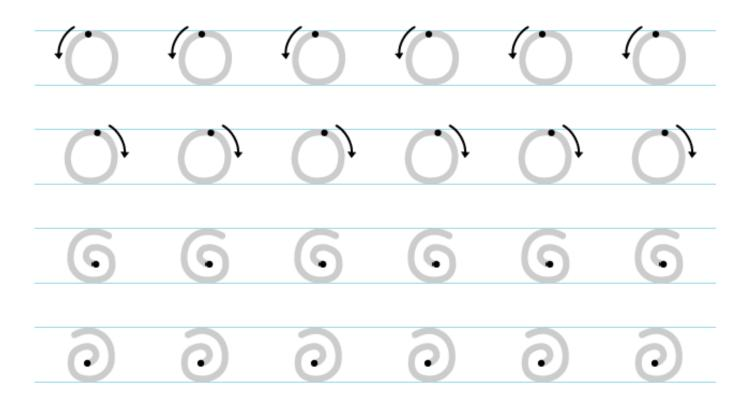
- Select Phonics > Phase 1.
- Click on a picture and say what you can see.
- Have a go at making the sounds each picture makes. Now you can play SoundMatch on your tablet.


Handwriting paper

- · Use a pencil to draw the patterns you have been practising.
- Can you draw each pattern so it fits between the lines?

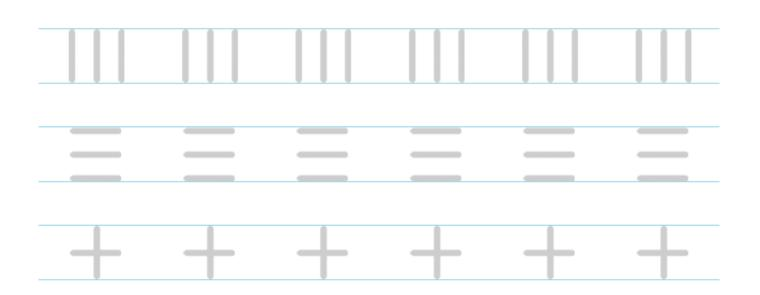









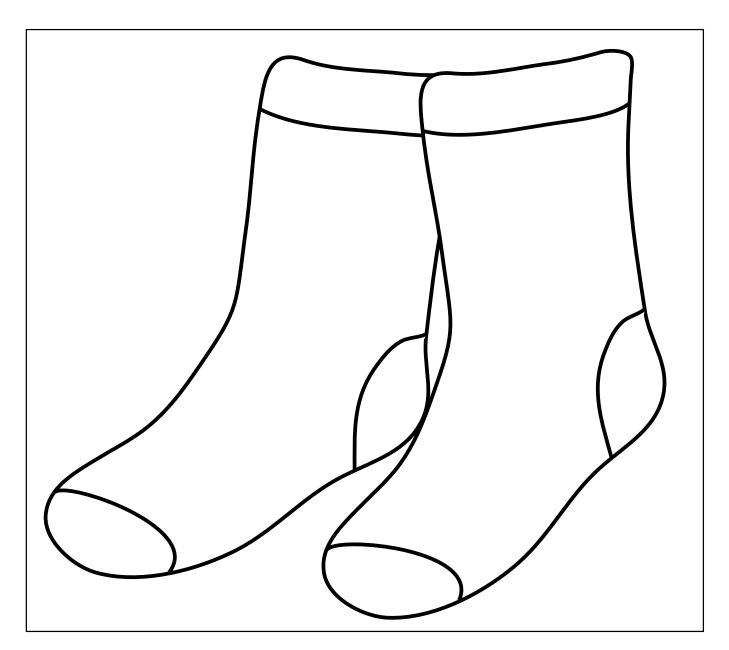




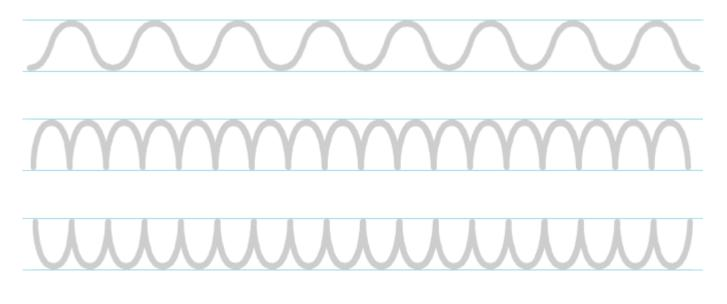











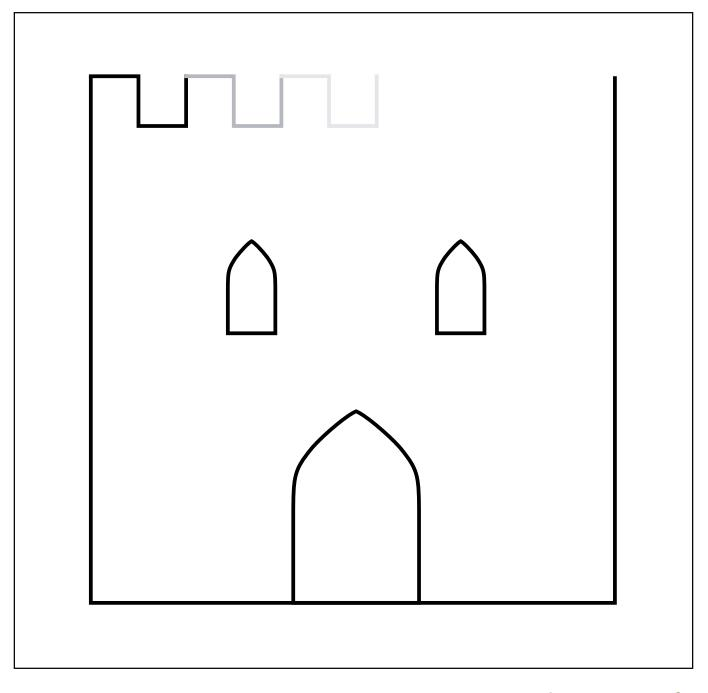





















* * * * *

